Requirements for Continuous Emission Monitoring

Proposed Amended Rules (PAR) 218 and 218.1

Working Group Meeting #6

November 12, 2019 1:30 pm

Telephone number: <u>1-866-705-2554</u>

Passcode: 576465

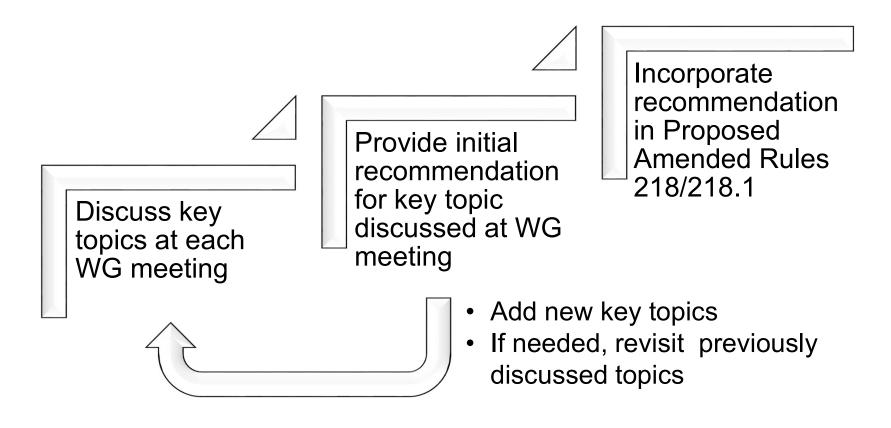
South Coast AQMD Headquarters
Diamond Bar, California

Agenda

- Progress of Key Topic Discussion
- New Key Topics for Today's Discussion
- Address Comments
- Next Steps

Progress of Key Topic Discussion

Overall Approach to Address Key Topics*



^{*}Key topics related to proposed rule language

Progress of Key Topics Discussion

	Key Topics	Discussion	Initial Recommendation
1.	PAR 218/218.1 Applicability Any change?	Applicable to all pollutants, but the focus of this amendment will be on NOx MRR requirements	No changes to applicability
2.	Semi - Continuous Emission Monitoring System (SCEMS) Any change to its requirements?	 R218/218.1 includes time-shared CEMS in SCEMS definition Rule 2012 has specification on time-shared CEMS No impact to NOx sources to retain R218/218.1 SCEMS requirements 	 No changes to definition of SCEMS Retain SCEMS requirements in PAR 218/218.1

	Key Topics	Discussion	Initial Recommendation
3.	NO2 to NO Conversion efficiency test > Required?	Specified in Rules 218/218.1 but not in Rule 2012	Require NO2 to NO conversion efficiency test
4.	Reporting excess emissions Also applicable to non-Title V source CEMS?	Would impact RECLAIM CEMS of non-Title V sources that report all mass emissions but not excess emissions	Require reporting excess emissions for both Title V and non-Title V sources with CEMS
5.	The standards for "existing" CEMS > Still applicable?	Obsolete requirements in Rules 218/218.1	Remove the requirement

	Key Topics	Discussion	Initial Recommendation
6.	 Full Span Range (FSR) Any change to existing requirements? What if most of data falls below 10% of the range? Is low value calibration gas available? 	With concentration limit being established for facilities exiting RECLAIM, their Full Span Range should be aligned with the Rules 218/218.1 requirements	 Use the Rules 218/218.1 requirements Provide additional recommendation for data that falls below 10% of the range Span range may be set otherwise upon approval for unit with emission limit at or below 5 ppm
7.	Missing Data Procedure ➤ Applicable?	Required for RECLAIM sources, but no longer needed for concentration based monitoring	Remove the requirement

	Key Topics	Discussion	Initial Recommendation
8.	Strip chart recorder Continue to require?	The existing CEMS Data Acquisition and Handling System (DAHS or DAS) would be sufficient	Remove the requirement
9.	Quality assurance (QA) test report submittal > Extend the requirement to all CEMS?	 Not required by Rules 218/218.1 Required by Rule 2012 RECLAIM facilities submit QA test report summary by Electronic Data Reporting (EDR) 	Require all PAR 218/218.1 facilities submit QA test report for all applicable pollutants via EDR

Key Topics	Discussion	Initial Recommendation
10.PAR 218/218.1 alignment with EPA's Part 75 → How to align?	 An analyzer at or below 30 ppm span level is common in this area; PAR 218/218.1 are also applicable for pollutants not regulated by Part 75; Part 75 linearity check data could be used to calculate CGA; PAR 218/218.1 CEMS monitored units may often have off-line time 	 Continue to require CGA instead of linearity check; May allow linearity check as an alternative in complying with CGA requirement; Continue to allow certain tests to be conducted off-line

Key Topics	Discussion	Initial Recommendation
11. CEMS data availability threshold Can the rule be more specific and clear on this requirement? What will be required if it exceeds the threshold? What can be excluded from data availability calculation? Is it calculated on a quarterly or annual basis	 Current R218/218.1 Defines data availability on an annual basis Requires 95% as the threshold for data availability Excludes 40 hours of CEMS calibration, maintenance, repair, or audit each monthfrom data availability calculation 	 Clarify the definition and calculation method for data availability; Exclude the startup and shutdown hours allowed by permit condition from data availability calculation Exclude CEMS maintenance, repair or audit for up to 120 hours/year (10 hours/month) When data availability falls below 95%, certain requirements could be triggered Compute data availability on a calendar quarter basis

Key Topics	Discussion	Initial Recommendation
12. CEMS measuring low emissions What are the challenges on passing QAQC test?	Stakeholders expressed difficulty meeting a 7-day calibration drift standard for CEMS measuring low emissions	 Analysis on in-house data for NOx ranging from 2 ppm to 50 ppm indicates no difficulty for CEMS measuring low emission Will consider an alternative standard proposal based on forthcoming additional valid data received from stakeholders
13. Certification testing ➤ Any change?	Certification testing requirements were summarized at the WG meeting	 Remove the requirements specific for RECLAIM (e.g., bias test for bias adjustment factor) Update the Rule 218/218.1 guidance document for certification test accordingly

Key Topics	Discussion	Initial Recommendation
14. Recertification and diagnostic tests ➤ Any changes?	Any modification that may affect the description on the CEMS certification letter would require the CEMS application (Form ST-220) and the applicable tests according to Technical Guidance Document R-002	 The recertification requirements should not change PAR 218/218.1 will provide clarification for recertification requirements Staff will assess if the guidance document should be updated

Key Topics	Discussion	Initial Recommendation
15. Performance Standards for Relative Accuracy Test Audit (RATA) What will be the changes to the relative accuracy standards and de minimis standards for RATA?	Relative accuracy and de minimis/Alternative Standards required by different regulations were compared	 No change to the relative accuracy standards in PAR 218/218.1 (10% for O2/CO2, 20% for NOx concentration and mass emission, and 15% for flow); Specify calculation method on meeting de minimis standards; Retain R218/218.1 de minimis standards, but add de minimis 1.0% for CO2 and reduce the current NOx de minimis standard from 1.0 ppm to a lower level When the measured O2/CO2 is at or below 15%, allow 20% RA for O2/CO2 with Executive Officer's approval

Key Topics	Discussion	Initial Recommendation
16. The option of complying with Part 60 Appendices B & F (alternative to Rule 218.1 standards) ➤ Shall the permit holders refer to R218.1 only or have the option to refer to Part 60 for CEMS certification and QAQC requirements?	Analyzed the differences between Part 60 and R218.1 on: Certification tests 7-day drift standard Out-of-control period Data point >95% of span RATA standard Operation load for RATA Numbers of runs for RATA Calibration gas requirement	 Phase out Part 60 option for those requirements EO has discretion to approve otherwise (e.g., Operation load for RATA below normal load) Requirements will be effective at next CEMS recertification Part 60 specifications on valid hour and hourly averaging (Key Topic #18) will be incorporated into PAR 218/218.1

Key Topics	Discussion	Initial Recommendation
17. Relief on CEMS operation and data availability Can the rule provide those types of relief during unit breakdown, unit non- operation, and CEMS repair	 Existing requirements by R218/218.1 and R2012 Additional recommendations 	 CEMS non-operation: During CEMS maintenance/repair, allow up to 96 hours CEMS non-operation, and may extend it for additional 96 hours if the unit is not operating Allow CEMS non-operation when the unit is off for at least 7 consecutive days, if certain requirements are met Hours to exclude from data availability: Startup and shutdown exempted by permit condition from complying with any emission limit CEMS maintenance, repair or audit for up to 120 hours/year (30 hours/quarter) A valid unit Breakdown

Key Topics	Discussion	Initial Recommendation
18. Valid hour and hourly average ➤ PAR 218/218.1 should specify and harmonize the requirements for valid hour and hourly average	Compared 40 CFR Part 60 and Part 75, Rule 2012, and Rule 218/218.1 for: • Valid data points required for a valid hour • Hourly average method	 Specify valid hour and hourly average in PAR 218/218.1 according to Part 60 & Part 75 method RECLAIM CEMS may continue the RECLAIM averaging method until the next CEMS recertification as a result of any change needed to meet the landing rule NOx limits Specification will be provided in PAR 218/218.1 for demonstrating compliance to emission limit of a 15-minute interval or an interval greater than 1-hour Concentration correction by diluent gas should be performed with the averaged value at the interval required for compliance demonstration The comparable requirement of a landing rule may supersede

Key Topics	Discussion	Initial Recommendation
19. Calibration gas ➤ Should harmonize the requirements by various rules	 Compared existing requirements by Rule 2012 and Rule 218/218.1 Took into consideration of stakeholder's comments 	 Proposed requirements EPA Protocol gases NIST standard reference materials; A standard reference material-equivalent compressed gas primary reference material; NIST traceable reference material; NIST/EPA-approved certified reference materials; If not covered by any of above programs, and upon approval by the Executive Officer, facility may use NIST research gas mixture, gas manufacturer's intermediate standard, or gas manufacturer's alternative certification protocol for the specific compound or compounds

Key Topics	Discussion	Initial Recommendation
20. Alternative CEMS PAR 218/218.1 should have a provision for Alternative CEMS	Currently there are eight Alternative CEMS, all certified through RECLAIM Rule 2012	For PAR 218/218.1, use R2012 Chapter 2 Alternative CEMS certification requirements • Certifying Alternative CEMS according to the criteria specified in 40 CFR Part 75 Subpart E

Key Topics	Discussion	Initial Recommendation
21. Spiking data (data over 95% of span)	Discussion Today	Pending
22. Alternative data acquisition for CEMS out-of-control period	Discussion Today	Pending
23.Reporting – summary of emission data	Discussion Today	Pending

New Key Topics for WG #6 Discussion

New Key Topics for Today's WG Meeting

- 21. Spiking data (data over 95% of span)
- Alternative data acquisition for CEMS out-of-control period
- 23. Reporting summary of emission data

Spiking data

What is Spiking data

- Data greater than 95% of the single full span range (FSR) or the higher (or highest if more than 2 ranges) span of multiple span ranges
- Could be data point of any level (e.g.,1-minute, 15- minute, or hourly)

Existing requirements

- R218.1 and R2012: Any data point above 95% of FSR is:
 - Invalid for quantification
 - Considered unavailable for determining CEMS availability

Overarching concerns under current requirements

- Considered data loss for quantification at the spiking data point
- The averaged emissions would be under-estimated
- It is difficult to estimate excess emissions

Spiking Data – Observations of Spiking Activity

- Spiking data is typically not spontaneous
 - The spiking generally remains within a 15-min period, and the average of this 15-min period is mostly showing excess emissions
- NOx spiking normally occurs at the time of startup and shutdown, load change, or other type of change
 - In those situations during 1-min data spike, the 15-min average data are also likely to spike
- NOx spiking (fluctuation) also occurs under unknown causes
 - Spiking in this kind of situation is not as significant
 - The emissions may be over the limit but the data often remains within 95% of the primary span range
- In the case when the excess emission is out of the primary span, at least 1/3 of the 1-min data in a 15-min period are over 95% of the primary span

Spiking Data – Initial Recommendation

Handling Spiking Data

Record spiking data at the 95% of span value

Consider it as a valid data point for quantification and for CEMS data availability

Incorporate a backstop measure to prevent excess spiking data over 95% of span value

Spiking data – Initial Recommendation – cont.

Backstop Measure

Flag all spiking data points

For each calendar quarter, calculate the percentage of one-minute spiking as:

$$\% = \frac{\textit{Amount of one-minut spiking data points}}{\textit{Total amount of one-minut data points}} \times 100$$

When the percentage is over 1%* for any two calendar quarters ** in a consecutive four calendar quarters period

Require a higher span range

- Equivalent to 14.4 minutes/day or 1,296 minutes/quarter
- ** Those two quarters do not need to be consecutive

Spiking Data – Defining the Backstop Measure

For the purpose of calculating percentage of one-minute spiking:

- One-minute spiking data points should include:
 - All the one-minute data recorded during unit operation that are greater than 95% of the single full span range (FSR) or the higher (or highest if more than 2 ranges) span of multiple span ranges, excluding CEMS out-of-control period (discussed in next slide)
- Total amount of one-minute data points should include:
 - All the one-minute data recorded during unit operation, excluding CEMS outof-control period

Alternative Data Acquisition for CEMS Out-of-Control Period


- What is CEMS out-of-control period
 - Whenever the facility fails a QAQC test, or fails to conduct the test when it is due
 - It begins with the hour of completion of the failed test (or the hour when it is due) and ends with the hour of completion of a passing test
- CEMS data during CEMS out-of-control period
 - All data generated by the CEMS shall be deemed invalid
 - CEMS data may not be used in calculating emission compliance nor be counted towards meeting minimum data availability
- Main concerns for CEMS out-of-control period
 - Affects data availability
 - When data availability falls below a threshold, the CEMS would be subject to subsequent requirements

Alternative Data Acquisition for CEMS Out-of-Control Period


- Existing options for alternative data acquisition when emissions data is not collected by the permanently installed CEMS
 - Rule 2012 Chapter 2 :
 - District Method 7.1 for a minimum of 12 samples over a 1-hour period
 - District Method 100.1 -Instrumental Analyzer Procedures for Continuous Gaseous Emission Sampling
 - Process curves or load curves
 - A certified standby CEMS (such as in a mobile van or other configuration)
 - Rule 218/218.1:
 - No existing rule language

Alternative Data Acquisition for CEMS Out-of-Control Period

- Initial Recommendation
- Propose two options from Rule 2012 for alternative data acquisition during CEMS out-of-control period
 - 1. District Method 100.1



2. A certified standby CEMS

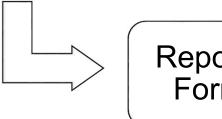


Other options in Rule 2012 were never utilized and are deemed impractical

Emission Reporting

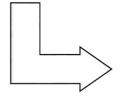
R2012 vs. R218/218.1

- R2012 Mass emission reporting for RECLAIM
- R218/218.1 Concentration limit compliance and excess emission determination



Reporting Format

 PAR 218/218.1 will provide template forms to standardize the reports



Report Submittal PAR 218/218.1 will establish electronic reporting

Existing Emission Reporting Requirements by R218/218.1

Key Topic #23

R218(f)(1) - Semi-annual emission reporting

- A summary of the concentration and/or emission rate data
- Any additional information to evaluate the accuracy and precision of the measurements
- Report within 30 days following the six-month period

R218(f)(2) - Excess emission

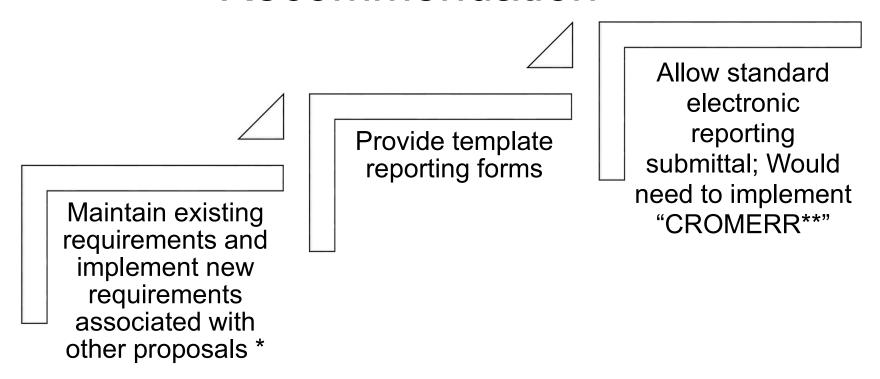
Report within 24 hours or the next working day after such occurrence

R218(f)(3) - CEMS failure or shutdown exceeding 24 hours*

Report within 24 hours or the next working day

^{*} Additional reporting requirements will be implemented for the proposal on allowing CEMS shutdown at long term (>= 168 consecutive hours) unit shut down

Emission Reporting – Initial Recommendation



^{*} Additional reporting requirements will be implemented for CEMS long term shut down

^{**} CROMERR - Cross-Media Electronic Reporting Rule by EPA to provide the legal framework for electronic reporting (https://www.epa.gov/cromerr)

Semi-Annual Report Draft Template Form - Concept Only

Key	Topic
#	23

U 5.1		-		SEMENT DISTRICT	Form 218-SE
				mary Reporting Form g System (CEMS)	
AQMD	or continuo	us Ellissioi	is iviolilitorili	g system (CEIVIS)	
				form for each CEMS	
				f)(1) compliance only this report) on site and prov	ida ta Evacutiva Officar or
	upon reques		(that constitute	tins report) on site and prov	ide to executive Officer or
designee	aponreques		ON A - FACILIT	Y INFORMATION	
	Jan	uary – June			Yes 🔲
l		or			or
Reporting Perio		– December	Year:	Title	V: No
Facility ID:		ility Name:			
Facility Address	(Equipment I				
State:		City:		Zip:	
Mailing Address	(if different f		_		
State:		City:		Zip:	
		SECTION E	B – EMISSION S	OURCE INFORMATION	
Source Permit N	lo. (Or Applica	ation No.):		Source Description:	
Control Device F	Permit No. (O	r Application	No.):	Control Device Description	n:
_			Diluent		
			Correction		
	Emission (e.g., 10		(e.g., @ 3% O2)	Data Averaging Interval fo consecutive minutes)	r the Limit (e.g., 15
NOx					
со					
Other(s) ()				
		SECTION	C – CEMS ANA	LYZER INFORMATION	
Analyzer Ma	nufacturer	Mo	del No.	Certified Span Range(s):	Final Certification Date:
NOx					
02					
CO					- I
Other (s)	SECTION	D - SEMI AN	INITAL EMISSIO	ON AND CEMS STATUS SUMI	MARY
				Q2 – last three months of thi	
Total Source Op	erating Time	(in hours):		Total CEMS Operating Tim	e (in hours):
		Number of o	occurrences:		
					1 Page

				Duration	Form 218-S Reason (s) for CEMS failure
	F	date/t	ime	(hours)	shutdown
	For each occurrence				
CEMS failure or shutdown	occurrence				
which exceeds 24 hours					
	NOx: Q1	%; Q2	%		
	Diluent Gas	(O2 or CO2):	Q1	%; Q2	%
Data availability:	CO: Q1	%; Q2	%		72
Data availability.	Other pollut	ant(s)(): (21	_%; Q2	_%
	If < 95% for	any of above	, describe	corrective acti	ons taken:
Percent of 1-minute data	Q1	%; Q2	%		
over 95% of span range	If > 1% (?) fo	r any quarte	r, describe	corrective act	tions taken:
(spiking data):					
SECTION E - EXCE	SS EMISSION	S	SE	TION F - CEM	S FAILURE OR SHUTDOWN
1. Duration (in hours) of exce	ess emissions i	n reporting	1. CEMS	downtime (in	hours) in reporting period due
period due to:			to:		
a. Start-up or shut down			a. Mo	nitor equipme	nt malfunctions
b. Control equipment prob	piems		D. NO	n-Monitor equ	ipment malfunctions
c. Process problems			c. Qu	ality assurance	calibration
d. Other known causes			d. Oth	er known caus	ses
e. Unknown causes			e. Un	nown causes	
Total duration of excess er	missions		2 Total	CEMS downtim	ne e
3. Total estimated excess em					ne that is not granted by
lbs.)				(f)(3) and xxxx	
		G - AUTHO	RIZATION	/SIGNATURE	
I nereby certify that	an information con-	ained nerein and	information S	iomitted with this re	port are true and correct.
GMM4 20050			Tit	le:	
Print Name:					
Print Name: Signature:			Da	te:	

Deviation Report Draft Template Form – Concept Only

Key Topic #23

Form 218-D

BOUTH	I COAST AIR QUALITY MANAGEME	NT DISTRICT	For	m 218-D
Q 5) Rule 2:	18 Deviation Reporting Form			
For Co	ntinuous Emissions Monitoring Syst	em (CEMS)		
AQMD	•			
 Please fill out 	the following information using one form	for each CEMS		
 This reporting 	form is recommended for Rule 218(f)(2)	through (f)(4) compli	ance only	
 Maintain reco 	ords and calculations (that constitute this	report) on site and	provide to Ex	ecutive Off
designee upor	request			
	SECTION A - FACILITY IN	FORMATION		
	January – June		Y	es 🔲
	or			or
eporting Period:	July – December 🔲 Year:		Title V: N	lo 🔲
5/2500 Feb.00	27 80 700			
acility ID:	Facility Name:			
acility Address				
Equipment location)				
tate:	City:	Zip:		
acility Mailing Addre				
f different from abo	The second secon			
tate:	City:	Zip:		
	B - REPORTING OF EXCESS EMISSIONS,	AND CEMS FAILURE	AND SHUTDO	NWN
SECTION				
	on is to report a(n)	Report Due		
This notificati Type of Incide	nt			
1. This notificati Type of Incide a. Exce	nt ess Emission under Rule 218(f)(2)	Within 24 hours after such occur		ess day
1. This notificati Type of Incide a. Exce	nt	Within 24 hours after such occur	rence	•
1. This notificati Type of Incide a. □ Exce	nt ess Emission under Rule 218(f)(2)	Within 24 hours after such occur	rence or next busine	ss day for
Type of Incide a. □ Exc. b. □ CEN under	nt ess Emission under Rule 218(f)(2) AS failure or shutdown exceeding 24 hou	Within 24 hours after such occur Within 24 hours CEMS failure/sh	rence or next busine utdown exceed	ess day for ding 24

		rce (unit) applica:	tion # or P	ermit #			
		ion:					
	•	excess emissions					
d.	Corrective ac	tions taken:					
e.	Summary of	excess emissions:					
					Excess Emi	ssions	
	Pollutant (e.g., NOx)	Emission limit	Date	Start time	End Time	Total Duration	Excess Emissions (lbs)
a. b.	Emission sou Unit descript	under Rule 218(f) urce (unit) application: as shut down on	ation # or F				
		CEMS failure or s					
e.	Is the unit of	perating? Yes	□ No				
		-					
		when did the uni				(dat	e and time)
f.	Is a petition	when did the uni for an interim var , when was it file	riance filed	? 🗆 Yes 🛭	□NO	(dat	e and time)
	Is a petition (A) If yes	for an interim var	riance filed d?	? 🗆 Yes 🛭	□NO	(dat	e and time)
4. Fo	Is a petition (A) If yes or Incident 1c of The initial no	for an interim var , when was it file under Rule 218(f) otification (Dialing	(4): g 1-800-cut	?	NO) quired 96 h	ours prior to	e and time) this scheduled CEM: _(Time) with a notifi
4. Fo	(A) If yes or Incident 1c or The initial no shutdown, w	for an interim var , when was it file under Rule 218(f) utification (Dialing as reported by	riance filed d? (4): g 1-800-cut (Na	?	NO) quired 96 h	ours prior to te) at	this scheduled CEM:
4. Fo a.	Is a petition (A) If yes or Incident 1c to The initial no shutdown, w # The emission reason: During the p a. □ D line	for an interim var , when was it filed under Rule 218(f) bitification (Dialing vas reported by _ n source (unit) wa eriod of unit shut isconnecting the	riance filed d? (4): g 1-800-cut (Na as shut dow t down, wh fuel line w	? Yes (date -smog), recome) on	NO) quired 96 h (Date has been to	ours prior to te) at(t) at(aken to show the both ends	this scheduled CEM, _(Time) with a notifi Time) with the follo zero fuel flow to the of the disconnected
4. Fo a.	Is a petition (A) If yes or Incident 1c to The initial no shutdown, w # The emission reason: During the p a. □ D line b. □ A	for an interim var , when was it filed under Rule 218(f) bitification (Dialing vas reported by _ n source (unit) wa eriod of unit shut isconnecting the	riance filed d? (4): g 1-800-cut (Na as shut dow t down, wh fuel line w	? Yes (date -smog), recome) on	NO) quired 96 h (Date has been to	ours prior to te) at(t) at(aken to show the both ends	this scheduled CEM: _(Time) with a notifi Time) with the follo zero fuel flow to the
4. Fo a.	Is a petition (A) If yes or Incident 1c to The initial no shutdown, w # The emission reason: During the p a. D line b. A zero	for an interim var , when was it file under Rule 218(f) stification (Dialing was reported by _ n source (unit) wa eriod of unit shu isconnecting the fully operational	riance filed d? (4): g 1-800-cut (Na as shut dow t down, wh fuel line w quality ass	Yes (date -smog), recome) on	NO) quired 96 h (Date has been to	ours prior to te) at(aken to show he both ends is solely dedic	this scheduled CEM, _(Time) with a notifi Time) with the follo zero fuel flow to the of the disconnected
4. Fo a.	Is a petition (A) If yes or Incident 1c t The initial no shutdown, w The emission reason: During the p a. D line b. A zero i	for an interim var, when was it file under Rule 218(f) istification (Dialing as reported by _ a source (unit) wa eriod of unit shu isconnecting the fully operational fuel flow	inance filed d? (4): g 1-800-cut (Na is shut dow t down, wh fuel line w quality ass del #:	P	NO) quired 96 h (Date has been to placed at ti neter that if	ours prior to te) at(aken to show he both ends is solely dedic	this scheduled CEM, (Time) with a notif. Time) with the follo zero fuel flow to the of the disconnected ated to this unit income.
4. Fo a. b. c.	Is a petition (A) If yes or Incident 1c t The initial no shutdown, w # The emission reason: During the p a. D line b. A zero i ii	for an interim var , when was it file: under Rule 218(f) stification (Dialing tas reported by n source (unit) wa eriod of unit shu isconnecting the fully operational fuel flow . Fuel meter mo	inance filed d? (4): g 1-800-cut (Na is shut dow t down, wh fuel line w quality ass del #: ding at the	? Yes (datesmog), rec me) on vn on sich action ith flanges sured fuel nani time of un	NO) nuired 96 h (Date has been to placed at the neter that if d Serial #:_ it shut dow	ours prior to te) at(aken to show he both ends is solely dedic	this scheduled CEM, (Time) with a notif. Time) with the follo zero fuel flow to the of the disconnected ated to this unit income.
4. Fo a. b. c.	Is a petition (A) If yes or Incident 1c to The initial no shutdown, w # The emission reason: During the p a. □ D line b. □ A zero i The CEMS w The projecte	for an interim var, when was it files under Rule 218(f) sification (Dialing as reported by source (unit) wa eriod of unit shu isconnecting the fully operational fuel flow . Fuel meter rea as shut down on d date for the un d date for the	inance filed d? (4): g 1-800-cut (Na is shut down, wh fuel line w quality ass del #: ding at the	? Yes (date (datesmog), rec me) on in on inth action ith flanges sured fuel in ani time of un [Date] at	NO) Quired 96 h Quared 96 h (Date has been to placed at the placed a	ours prior to te) at	this scheduled CEM, (Time) with a notif. Time) with the follo zero fuel flow to the of the disconnected ated to this unit income.

CROMERR

- A web registration will be required to comply with EPA's CROMERR standards for electronic reporting
- The web registration process of Rule 1403 (implemented since November 1, 2016) could be referenced

(http://www.aqmd.gov/home/rules-compliance/compliance/asbestos-demolition-removal/r1403-web-app)

Electronic Reporting

- The electronic reporting is expected to be established in the second quarter of 2020
- Reporting forms will be reviewed and finalized along with the rulemaking
- Other details of electronic reporting will be discussed with the working group in the first and second quarters of 2020

Address Comments

Response to Comment on EDR

Explain
Electronic Data
Reporting (EDR)
for QAQC test
results

- Electronic mail to rataedr@aqmd.gov
- For each submittal, include the following files
 - EDR worksheet EDR Rata.xls
 - Letter of Authenticity EDR Letter.doc
 - Instructions & Field List EDR Readme.doc
 - Facility Code List EDR Codes.pdf
- Instruction sheet is available and will be updated

Response to Comment on 7-Day Drift Test – cont.

Clarify 7-Day drift test

- Test is specified in the certification testing guidance document
- Test is required to be conducted for 7 consecutive CEMS operating days, regardless if the unit is on or off
- A hands-off test without any adjustment allowed during calibration and prior to the high scale calibration being completed
- No manual adjustment should be conducted during any part of this test

Response to Comment on Calibration

Require calibration only when the unit is restarted after long term unit shut down (Key Topic #17)

- The initial recommendation is to calibrate the CEMS before source restart and any emissions are detected
- Ensures the integrity of the system and prepares the CEMS for subsequent monitoring
- Staff believes the initial recommendation should be maintained

Response to Comments on non-QA operating quarter

Define "non-QA operating quarter" as Part 75 when QAQC is not required

- 40 CFR Part 75 QA operating quarter
 - 40 CFR § 72.2 defines a "QA operating quarter" as a calendar quarter in which there are at least 168 operating hours for the unit
 - Deadline for a quarterly linearity check or RATA may be extended for a "non-QA operating quarter" with certain conditions
- PAR 218/218.1 will provide equivalent relief
 - Allow CEMS non-operation during long term (>= 168 hours) unit shut down
 - Allow RATA to be postponed during unit non-operation and then conducted within 14 days after unit restart (similar to RECLAIM)

Recap – Key Topics Discussed today

Initial or additional recommendation was provided for each topic below:

- 21. Spiking data (data over 95% of span) valid for quantification and data availability, but a higher range may be required if it occurs often
- 22. Alternative data acquisition for CEMS out-of-control period - District Method 100.1 or a certified standby CEMS
- 23. Reporting Establishing electronic reporting

Next Steps – Future Discussion

- Other key topics?
- Draft rule language

Next Steps - Future schedules

- Next Working Group Meeting January, 2019
- Public Workshop First Quarter of 2020
- Public Hearing First/Second Quarter of 2020

Staff Contacts Rule 218/218.1 Development

- Yanrong Zhu
 Air Quality Specialist
 (909) 396-3289
 yzhu1@aqmd.gov
- Gary Quinn, P.E.Program Supervisor(909) 396-3121gquinn@aqmd.gov

General and Landing Rule Contacts

General RECLAIM Questions

- Michael Morris
 Planning and Rules Manager
 (909) 396-3282
 <u>mmorris@aqmd.gov</u>
- Kevin Orellana
 Program Supervisor
 (909) 396-3492
 korellana@aqmd.gov

Rule 1146 series

Lizabeth Gomez
 Air Quality Specialist
 (909) 396-3103
 <u>lgomez@aqmd.gov</u>

Rule 1110.2

Kevin Orellana
 Program Supervisor
 (909) 396-3492
 korellana@aqmd.gov

General and Landing Rule Contacts – cont.

Rule 1135

 Uyen-Uyen Vo Program Supervisor (909) 396-2238 uvo@aqmd.gov

Proposed Rule 1109.1

Sarady Ka
 Air Quality Specialist
 (909) 396-2331
 ska@aqmd.gov

Rule 1134

Michael Morris
 Planning and Rules Manager
 (909) 396-3282
 <u>mmorris@aqmd.gov</u>

Proposed Rule 1179.1

Melissa Gamoning
 Assistant Air Quality Specialist
 (909) 396-3115
 mgamoning@aqmd.gov

General and Landing Rule Contacts – cont.

Proposed Rule 1147.1

Shawn Wang
 Air Quality Specialist
 (909) 396-3319
 swang@aqmd.gov

Proposed Rule 1150.3

Lisa Wong
 Assistant Air Quality Specialist
 (909) 396-2820
 <u>lwong@aqmd.gov</u>

Proposed Rule 1147.2

James McCreary
 Assistant Air Quality Specialist
 (909) 396-2451
 jmccreary@aqmd.gov

Proposed Amended Rule 1117

Bob Gottschalk
 Air Quality Specialist
 (909) 396-2456
 rgottschalk@aqmd.gov